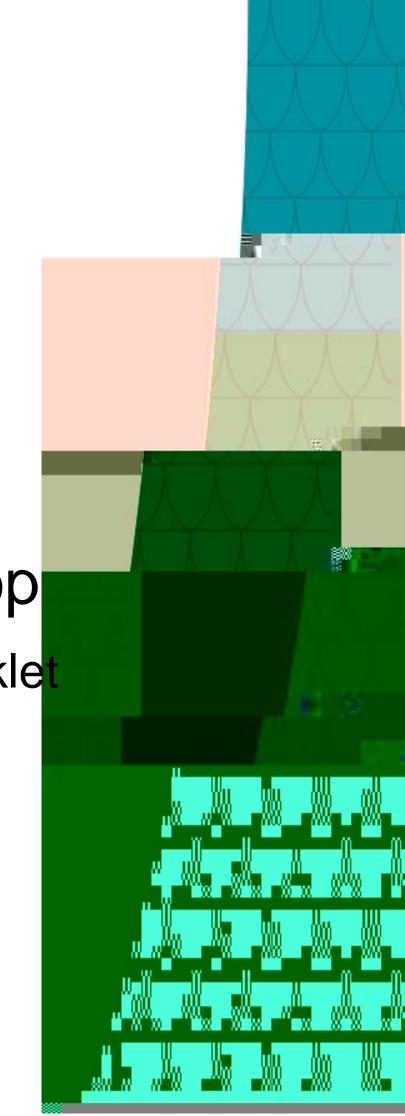
BYOD Laptop
Information Booklet



Full -Service Model via Stott and	d Hoare
	ict churchlands shs bring your own device (byod) information booklet page 4

BYOD Minimum Specifications

Brob miniman opeomodions					
Component	Minimum Requirement	Notes			
		Since the units will only be connected to the wi-fi it can be home addition. x64 a.52 331.92 84 (o)13.4 h(l)-0.7 13.3 ((an b67 13.3 u.92 84 e (i)-0.7 o -0.7 ()-0.7 13			
Operating System	Windows 10 Home (x64)				
		_			

Software Installation

Please note students should not uninstall any software f rom this list

Software	Rationale		
	Windows S / L Q X [& K U RDRUHH 2006 compatible with the school environment R U supported/bihe school		
,,,,,,,,,,,,,,,,,,,,,,,,,,,,,,,,,,,,,,,	This certificate allows secure connection to the School Wifi. The certificate is found by logging into SEQTA & accessing the Onedrive Student folder/ICT/Cyberhound Certificates.		


Microsoft Office 365 including Word, Excel, Powerpoint, Onenote, Publisher & Onenote plugin Learning Tools for Onenote https://www.onenote.com/learningtools

*Language Packs (Chinese, Japanese, French)

How do I download and install office on my laptop?

You can navigate to the O365 home screen via the Churchlands

website. Clicking on the Student option and then O365 w(opt)0.5 (a6 (nd)0.52(nt)0.5)0.vanopt(opt)0.5 (anop.5 (anddI(365)]TJ /TT3





NEED MORE INFORMATION?


For more information related to **Information and Technology in school**

ttps://www.churchlands.wa.edu.au/my-churchlands/ict

For more information related to **BYOD Laptops**, visit:

https://www.churchlands.wa.edu.au/my-churchlands/ict/parent-owned-laptop-program

Laptop ordering page:



Laptop Options

